Passively Cooled Diode Laser Bar 30 W cw, Fiber Connector

SPL MAxx



Preliminary Data

Features

- SMA connector for efficient fiber coupling
 Ø 0.4 mm, 0.22 NA
- Sealed housing, very compact
- No water required, passive cooling through copper mount
- Highly reliable MOVPE-grown quantum-well structure
- Standard wavelength selection is \pm 3 nm, others on request

Applications

- · Soldering, direct material processing
- · Marking, surface processing
- · Medical applications
- End pumping of rods and fibers

Safety Advices

Depending on the mode of operation, these devices emit highly concentrated non visible infrared light which can be hazardous to the human eye. Products which incorporate these devices have to follow the safety precautions given in IEC 60825-1 "Safety of laser products".

Туре	Wavelength ¹⁾	Ordering Code		
SPL MA81-F	808 nm	Q62702-P5272		
SPL MA94-F	940 nm	on request		

Other wavelengths in the range of 780 nm ... 980 nm are available on request.

OSRAM

Maximum Ratings ($T_A = 20 \, ^{\circ}\text{C}$ mount temperature)

Parameter	Symbol	Values		Unit
		min.	max.	
Output power, continuous wave (cw)	P_{cw}	_	30	W
Operating temperature ¹⁾	T_{op}	+ 10	+ 40	°C
Storage temperature ¹⁾	T_{stg}	- 20	+ 70	°C

¹⁾ Condensation must be avoided.

Characteristics (T_A = 20 °C mount temperature)

Parameter		Symbol	Values			Unit
			min.	typ.	max.	1
Output power cw ¹⁾		P_{op}	_	25	30	W
Wavelength ¹⁾		λ	_	808	_	nm
			_	940	-	nm
Spectral width (FWHM) ¹⁾		Δλ	_	4	_	nm
Threshold current 80	08 nm	I_{th}	_	10	12	А
94	40 nm			8	10	
Differential efficiency ¹⁾		$\eta_{\sf d}$	_	0.65	0.75	W/A
Operating current ¹⁾		I_{op}	_	45	50	А
Operating voltage ¹⁾		V_{op}	_	1.8	2.0	V
Overall efficiency ¹⁾		ης	25	30	35	%
Fiber diameter		D	_	0.4	1	mm
Numerical aperture		NA	_	0.22	_	_
Temperature coefficient of wavelength		$\Delta\lambda$ / ΔT	_	0.27	_	nm/K
Temperature coefficient of operating current ²⁾		$\Delta I_{\rm op}/I_{\rm op}\Delta T$	_	0.5	_	%/K
Mechanical dimensions		$w \times d \times h$	31 × 81.4 (108.6) × 16.9			mm

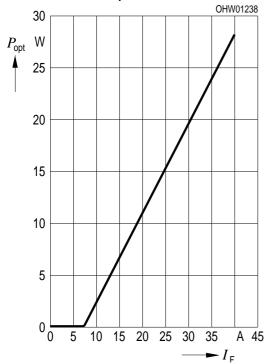
¹⁾ Standard operating conditions refer to 25 W optical output power at 20 °C, from a 400 μ m fiber, NA = 0.22.

OSRAM

Optical Characteristics

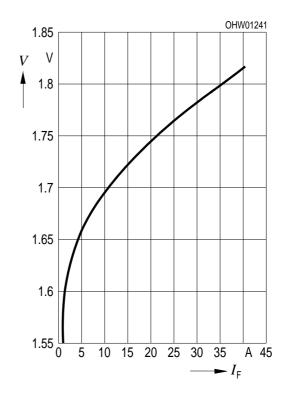
 $(T_A = 20 \, ^{\circ}\text{C mount temperature})$

Optical Output Power P_{opt} vs. Forward Current I_{F}



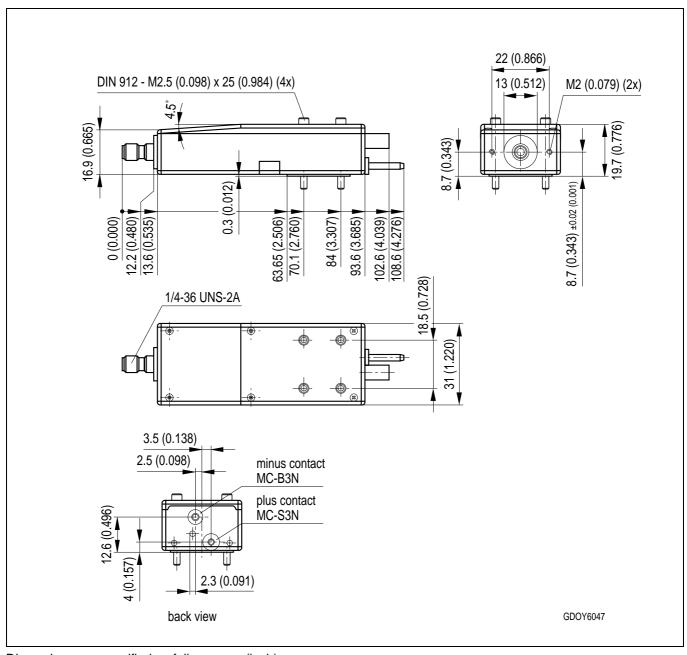
Diode Characteristics

Voltage V vs. Forward Current I_{F}



2000-11-07 3

Package Outlines



Dimensions are specified as follows: mm (inch).

For safety, unpacking, handling, mounting and operating issues, please carefully read our "Notes For Operation II".

2000-11-07 4